
## **ADDITIONAL DOCK HARDWARE**



## GALVANIZED CANOPIES

- -14" Ga. Galvanized Steel formed with 3 welded support legs for stronger durability.
- -Standard size 10" and 12" wide units, up to 48" projection.
- -Standard 2" gutter.
- -Custom designs and sizes available.



# RAIN DEFLECTORS

- Eiminates wet, slippery conditions on docks & helps protect product from damage.
- -Flexible rotating pad compresses across top of trailer providing a tight seal, keeping the wet weather outside while maintaining indoor climate.
- -Cover material Exclusive SS90-1 (40oz. Vinyl) with tough Monofilament cover on outside edges.
- -Header canopy made with pressure treated wood frame with galvanized side support frames.
- -Easy to install with no maintenance required.



### PIT BLOCKERS

- -An insulated barrier that seals the gap under the dock while in use, when parked or not in use.
- -Mounted under front edge of deck, this unit moves up and down, conforming to the dock pit.
- -Utilizing our exclusive SS90-1 (40oz. Vinyl) cover this double seal design and brush seals to eliminate the gaps.
- -Provides energy saving seal & keeps debris from entering building to improve industrial hygiene.



## BOLLER GURTAINS

- -Used to cover the area below the leveler or elevating scissor lifts.
- -Protects employees & creates a barrier for dangerous areas and/or moving parts.
- -Helps keep debris & refuse from entering the protected area reducing maintenance costs.
- -A spring loaded roller tube allows unit to extend and retract while maintaining tension on fabric.
- -Material is 18oz. yellow vinyl.



# BOTTOM FOAM WEATHER SEALS

- -Povides a seal across the bottom of overhead doors where standard seals do not work.
- -Made with a durable 40oz. vinyl cover, foam cushion and rigid flat mounting flaps.
- -When used with mini dock wedges this unit will completely seal the gap between door & uneven levelers.
- -Custom sizes and mounting styles available.



## CORNER STUFFERS & PADS

- -For that finishing touch at the dock door opening where dock seals and shelters just won't seal. -Used after the truck is parked and the dock leveler is in position, these pads and stuffers are
- placed or wedged into the gaps around the dock bumpers and trailer.
- -Made of a resilient vinyl cover and foam, some units have a weighted flexible core.
- -Units come with a "no step" logo and a handle for easy removal and placement.
- -Custom units available.



## **BREAK AWAY PANELS**

- -This unique patented design is the perfect solution for the bottom door section of an overhead door, it can be impacted from both sides and is easily put back in place without any downtime.
- Designed with a rigid aluminum outer frame and an insulated sealed impactable panel. -Service free design allows panel to be impacted without damage to cables, rollers, track,
- -Unit can be locked from inside for security purposes.

# 1-800-337-3239 3550

The loading docks are critical component of the Material Transfer Zone (MTZ), the shipping/receiving/staging area. This area in any company is a pivotal component to the efficiency of the company. A smooth-flowing MTZ lets companies avoid delays, minimize accidents, prevent product damage, meet schedules—and ultimately, satisfy customers.

This ideal MTZ can only exist, however, if the loading dock is properly designed and maintained. Super-Seal Mfg. Ltd. covers a broad range of solutions that address dock concerns including: dock positioning and design, trailer design, load configuration, dock equipment systems, and the interaction between material handling vehicles and product shipments. With effective loading dock processes, companies can realize significant gains in productivity, energy efficiency, and safety, while cutting costs.

## PROTECTIVE BARRIER SOLUTIONS



**BOLLARDS** 

24" HIGH 36" HIGH 48" HIGH 60" HIGH



4 x 4 x Height **Square Tube** 

Protect tracks, equipement, racking, product and personnel. All protective barrier solutions are powder coated safety yellow. Mounting types for floor & wall, anchors not included.



TRACK GUARDS 24" HIGH 36" HIGH 48" HIGH

(Ideal for overhead doors)

**RACK GUARDS** (Ideal for machinery) 8" HIGH 16" HIGH

#### WHEEL CHOCKS



**Model: TCLW** Laminated 8"w x 8"l x 8"h



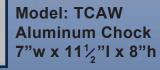
**Model: TCUW Orange Urthane** 11"w x 8"l x 8"h



**Model: TCRP** Rubber Pyramid 8"w x 9"l x 6"h



**Model: TCSW** Model: TCRW **Steel Ice Chock 80 Durometer Rubber** 8" x 10½" x 9½"  $6\frac{1}{3}$ "w x  $9\frac{1}{3}$ "l x  $8\frac{1}{3}$ "h





Super-Seal Mfg. Ltd. 670 Rowntree Dairy Rd., Woodbridge, ON CANADA L4L 5T8

Tel: 905.850.2929 Tel: 1.800.337.3239 Fax: 905.850.2922 Fax: 905.850.4440

www.supersealmfg.com

# **MORE PROTECTIVE BARRIER SOLUTIONS**

#### **DOCK BUMPERS**

BUMPER OPTIONS: steel face, riser & extra projection.



#### LAMINATED RUBBER

- -Fabric reinforced rubber pads cut from recycled
- -Rubber pads laminated between steel angles and secured with 3/4" rods
- -Bumper is fastened to dock surface with 3/8" steel angles and/or flat plates depending on model.
- -Wall mounting hole size is 1" diameter.



#### **MOLDED RUBBER**

- -Manufactured from fiber reinforced prime rubber. -Provides tuff cut resistant protection and high impact absorption.
- -98% +/- 2 % impact recovery.
- -All molded, bumpers have pre-drilled, countersunk mounting holes for easy installation, sized to accept +/- 3/4" anchor.



#### **D-BUMPER**

- -For use with incidental impact areas in factories and warehouses.
- -Reinforced prime rubber of Durometer 75 (+/-5) -Can be used as rub rails.
- -98% +/- 2 % impact recovery.
- -Wall protection against accidental equipement abrasion.

### **SPEED BUMPS & PARKING BLOCKS**







# **SPEED BUMPS**

- **Economic, Modular & Light Weight**
- -Reduces speed in high traffic areas
- -Selectional pieces join easily to fit any area
- -Weather resistant, composite material for protection from salt, freeze and thaw.
- -Made of Recycled PVC.



#### PARKING BLOCKS

#### Durable, Modular & Colourful

- -Solid special anti-chip/anti-crack parking blocks out last concrete equavillant
- -Resistant to oil, gas, salt, sunlight & chemicals
- -(3) differenct solid bright colours & UV treated for ultimate durability
- -Made of 100% recycled plastic

## **DOCK LIGHTS**

- Eliminate product damage
- Increase personnel safety
- Providing floods of soft, bright light, illuminating truck & train interiors, warehouse loading docks or sectional lighting
- Focuses broad lighting & flexibility to direct lighting to desired areas

#### **ALL MODELS INCLUDE:**

- -Galvanized parts
- -Steel barrier plate to protect switch & cord connections
- -Heavy duty wall bracket for strong support & easy installation -Heavy duty toggle, ON/OFF switch

#### **INCANDESCENT**



L.E.D.





L.E.D. & Shatter proof bulbs available.

"L" MODELS:

L-624 L-640 L-660 L-724 L-740 L-760

-Spring mounted sockets to cushion impact & vibration. -One(1) piece rugged 16 gauge steel light head with rolled safety lip.

"SL" MODELS: SL-640

**SL-660** 

**SL-740 SL-760**  -Swivel arm allows for 240° of vertical movement & 300° of horizontal movement.

# MATTOACCESSORIES

# TRAILER STANDS & JACKS



#### RATCHET TOP STABILIZING JACK

- -Heavy gauge steel
- -8" diameter support pad
- -8" diameter wheels
- -Static load capacity up to 100,000 lbs



#### **AUTO-STAND & AUTO-STAND PLUS**

- -Heavy gauge steel
- -Large base pad (17" x 18½")
- -Gas activated, self-leveling system
- -Large trailer contact pad (5" x 30" x ¼" thick)
- -10" diameter wheels
- -Static load capacity up to 100,000 lbs

# **COMMUNICATION TOOLS**



#### **SIGNS**

Available in English and French.



Ask us about our SuperGuide Traffic Guide Systems unique to Super-Seal Mfg. Ltd.

#### **STOP & GO LIGHTS**

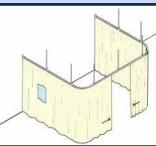
- -Increase dock safety -High contrast & visibility
- -L.E.D. long lasting and
- -Inside & outside light systems

# WELDING SCREENS



Welding curtains provide a safer work environment, both for welder and those working or walking by the area.

# GUSTOM GURTAIN PARTITIONS



#### **MOUNTING OPTIONS:**

- -Ceiling mount
- -Wall mount
- -Beam support mount
- -Floor support mount

Please consults us directly for full details on material options and desired sizes.

# **BULK MATERIAL**





